Transforming - - Organic Agriculture



MyFarm User Guide

May 2019

Core Features

- Organic Farm Overview
- Field Activities & Activity Management (overview, field & work order levels)
- Production, Revenue & Expenses (budget, forecast & "actuals")
- Reporting



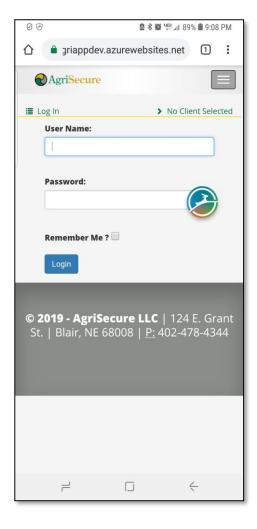
Reasons to Adopt

- Make your life easier
- Protect your organic acres
- Optimize your operation
- Brag to your neighbors

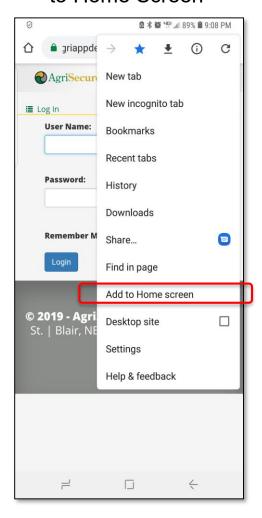


Adding MyFarm to Smart Phone Home Page

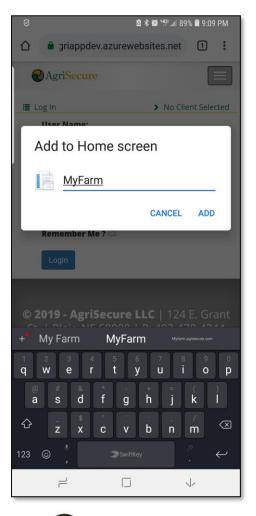
1 Go to MyFarm URL



2 Click 'dots" + "Add to Home Screen"



2 Click 'dots"







Dashboard

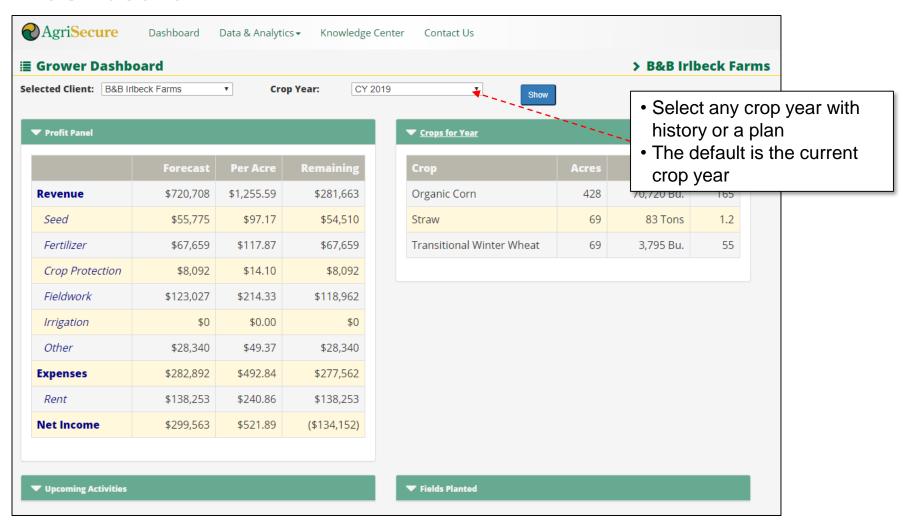
Data & Analytics ▼

Knowledge Center

Contact Us



Dashboard

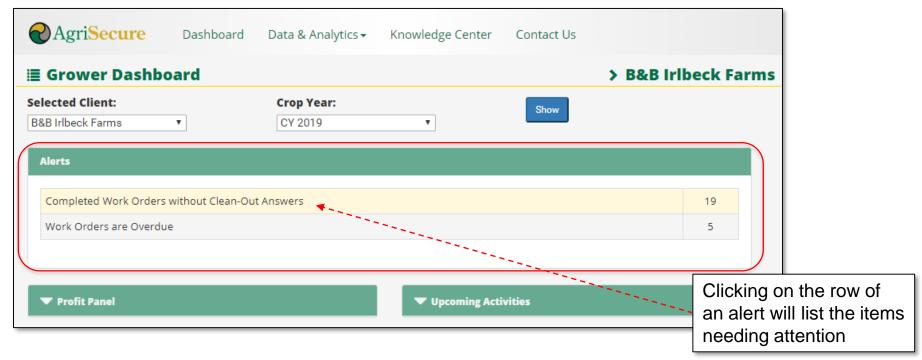




The dashboard provides a high-level view of fields, crops and total activities for a defined crop year



Dashboard - ALERTS



What are Alerts? And what should I do?

- The Alerts section will list Work Orders that are "Overdue" or do not have the appropriate "Clean-Out" procedure recorded which will help you ensure the appropriate field activities & related procedures are being conducted.
- Click on a row to pull up the list of work orders associated with each alter, and use the Activity Tracker functionality to update the work orders including:
 - Selecting date completed
 - Adding in notes
 - Selecting the type of clean-out procedure used on equipment required to complete the work order



Activity Manager

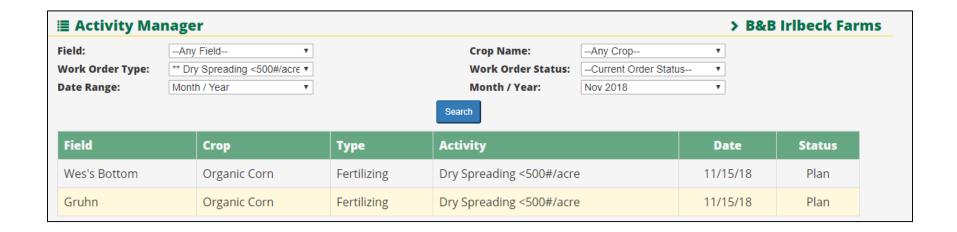
By selecting the filter criteria (see below) The activity manager allows clients to view scheduled or executed activities by:

- Field
- Work Order Type
- Date Range
- Crop Type
- Status





Activity Manager – from the Field Plan

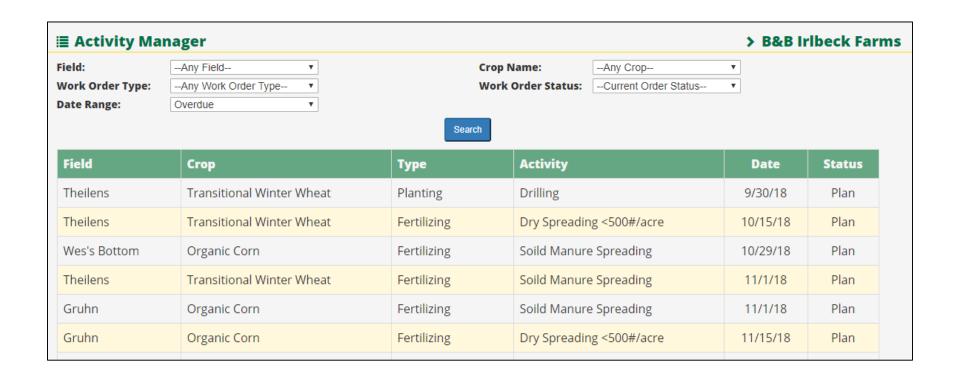




The Activity Manager allow users to view & update field activities by "planned" date range, field, or type



Activity Manager – Sorted by Crop



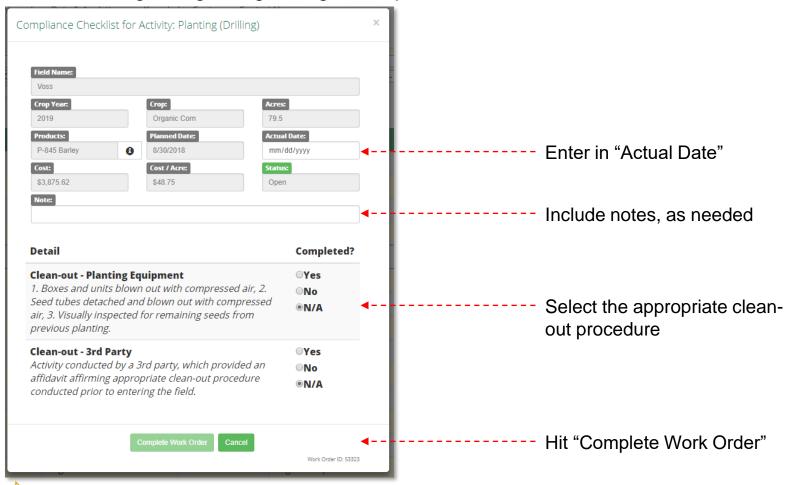


Activity manager sorted by field for all activities (planned & actual)



Activity Manager

Activities (or work orders) can be completed by entering the "Actual Date", and notes can also be cataloged regarding changes or updates.

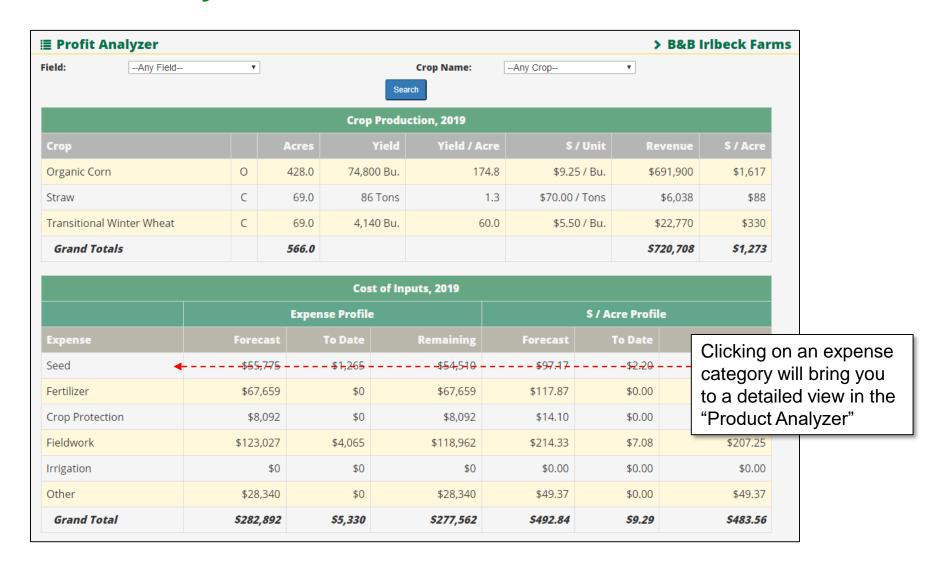




LOGGING ACTIVITIES IS REQUIRED TO MAINTAIN ORGANIC CERTIFCATION!!!

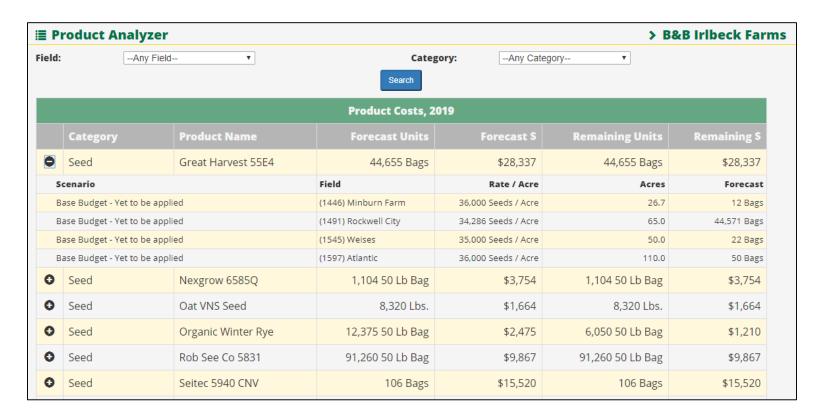


Profit Analyzer



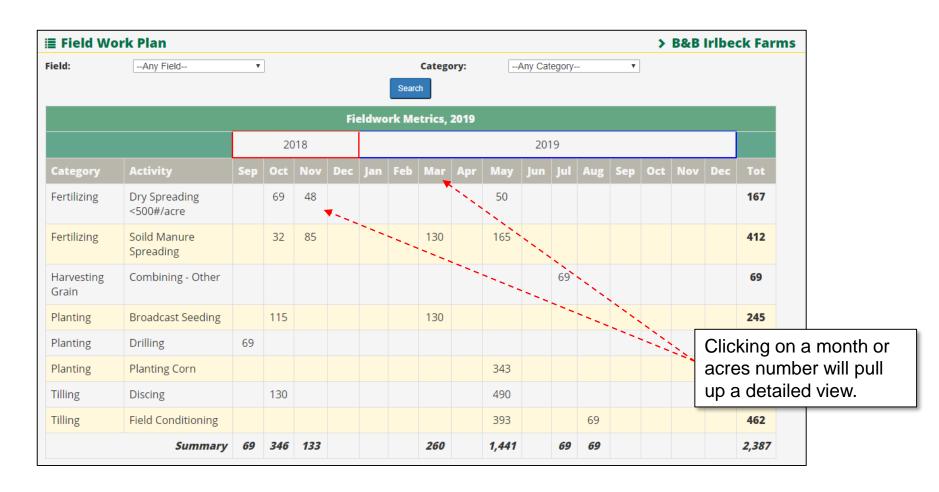


Product Analyzer





Field Work Plan



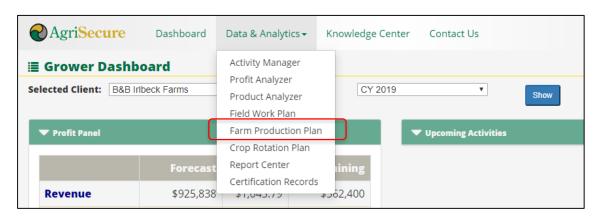


The field work plan provides work orders by activity & month to support operational planning & execution



Farm Production Plan – Generating the Report

• Step 1 – Select the "Farm Production Plan" option in the "Data & Analytics" menu dropdown (see 1st image below)



- Step 2 Select the desired "Start Year" and "No. of Years" to be generated (see 2nd image below)
- Step 3 Hit "Search"
- Step 4 Select "Generate Report" to create a PDF repot (see attached). A PDF report can run in the "Report Center"

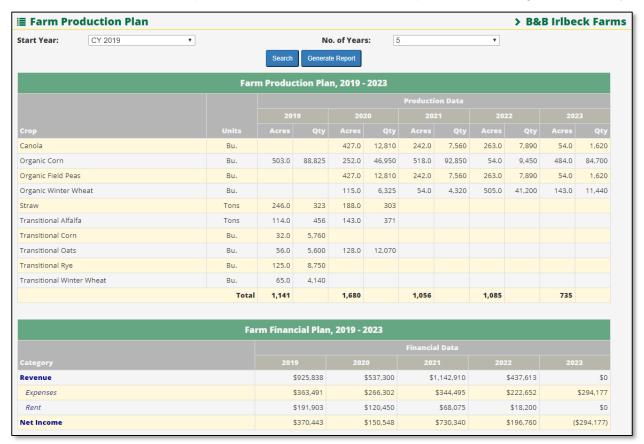




Farm Production Plan – View & Report

Why Use the Farm Production Plan: view crop mix – both history & future plans – and financial summary to assess:

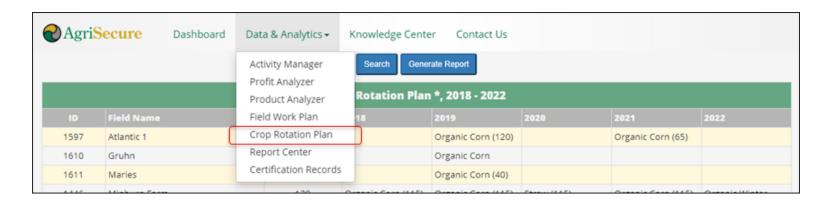
- Do I have the right mix of crops from year-to-year to effectively manage in the field and diverse my crop risk?
- Do I have a balanced crop rotation mix across all my acres to generate my targeted revenues (i.e., am I too heavily weighted in lower profitability crops in one year)?
- How can I use this financial forecast (and proven results) to secure the best possible financing terms with my lender?



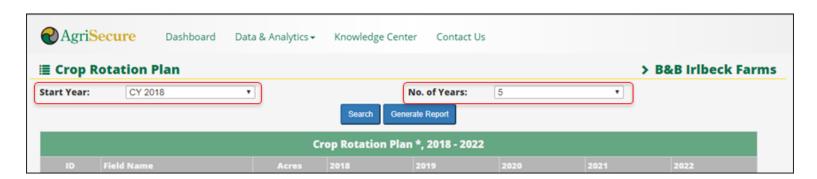


Crop Rotation Report - Generating a Crop Rotation

• Step 1 – Select the "Crop Rotation Plan" option in the "Data & Analytics" menu dropdown (see 1st image below)



- Step 2 Select the desired "Start Year" and "No. of Years" to be generated (see 2nd image below)
- Step 3 Hit "Search"
- Step 4 Select "Generate Report" to create a PDF repot (see attached). A PDF report can run in the "Report Center"





Crop Rotation – View & Report

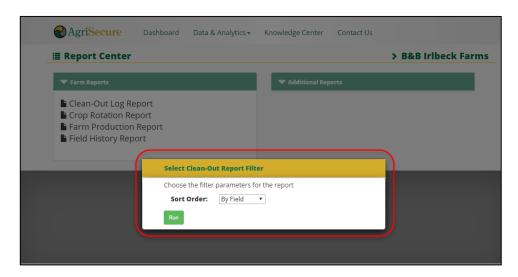
Why Use the Crop Rotation Plan: the functionality allows grower view their crop rotation – both history & future plans – and access a number of variable including:

- Do I have the right rotation planned to support the agronomy & weed management requirements in organic for each of my fields (e.g., oh gosh why I am planning on doing corn for 3 years in a row)?
- Do I have a balanced crop rotation mix across all my acres to generate my targeted revenues (i.e., am I too heavily weighted in lower profitability crops in one year)?
- What kind of equipment will I need to purchase in the future to manage my fields appropriately?

		Cr	op Rotation Plan *, 2019 - 7	2021	
	Field Name	Acres		2020	2021
1597	Atlantic 1	63	Organic Corn (120)		Organic Corn (65)
1610	Gruhn	16	Organic Corn		
1611	Maries	38	Organic Corn (40)		
1446	Minburn Farm	120	Organic Corn (115)	Straw (115), Organic Winter Wheat (115)	Organic Corn (115)
1491	Rockwell City	138	Organic Corn (130)	Canola	
1543	Theilens	73	Transitional Winter Wheat (69), Organic Corn (8)	Transitional Field Peas	
1545	Weises	55	Organic Corn (50)	Canola (50)	Organic Winter Wheat (50)
1612	Wes's Bottom	32	Organic Corn, Transitional Corn	Canola	Winter Wheat
Note: va	alues in () are acres for t		re only displayed if those a		ld acres.
rop Name			2019	2020	2021
Canola				220	
Organic Corn					



Clean-Out Log Report – Generating the Report

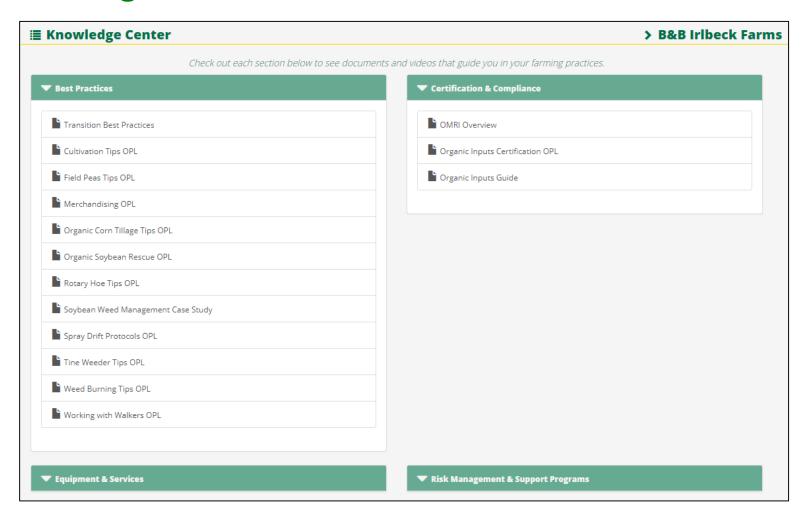


- Step 1 Select the "Report Center" option in the "Data & Analytics"
- Step 2 Select the "Clean-Out Log Report", choose the desired "Sort Order" and click the "Run" button
- Step 3 Save the PDF report to your computer, when prompted.
- Step 4 Review the report for accuracy. Enter needed changes or updates in MyFarm and re-run the report.





Knowledge Center





The knowledge center provides access to best practices, equipment overviews, certification & compliance information



MyFarm User Roles

Role	User Permissions
Client Administrator	Can access client data for all client farms
	Can view financial data for all client farms
Client Manager	Can access client data for all client farms
	<u>Cannot view financial data for all client farms</u>
Client User*	Can access client data for all client farms
	<u>Cannot view financial data for all client farms</u>
	Additional future restrictions may be put in place





Questions?

Reach out to your Account Executive today!

