Transforming Organic Agriculture



Preseason – Crop Care

March 7, 2019

Tips & Tricks: Reduce the Risk of GMO Contamination

Mandatory:

- Get an affidavit from the seed dealer at time of purchase stating that the corn is GMO-free
- Borders of at least 30' from neighboring fields
- Perform clean-outs of all shared equipment/bins

Best Practices:

- Test seed in advance of planting & save a seed sample from each lot
 - *if there are challenges you can always go back to the seed sample*
- Plant later than neighbors to reduce the risk of cross pollination
 - planting in warmer soil temps will result in quicker emergence & less stress
- Test final product, or at a minimum retain samples from each truck/bin



Spray Drift Protection & Protocols when Spray Drift Occurs

Pre-Season Precautionary Measures


- Place "Organic" signs field borders and entry points
- Notify neighbors your field is organic or transitional
- Register all fields organic/transitional on National Drift Watch Registry, and order "No Spray" signs at <u>https://driftwatch.org/</u>

Protocol for Instances of Spray Drift

- CONTACT your Account Executive
- Immediate action is required



Chemical Drift and Crop Kill in Field



Chemical Drift and Burn on Field Borders



Organic Soybean Rescue

- Scout often, especially at an early stage
- If 2nd to 4th trifoliate phase soybeans look like pic (right), then rescue is in order immediately

Rescue Options

- **Flaming** Consider soybean phase and weed growth phase to get the best weed kill without causing crop damage
- Walkers Get them out early! It will be expensive; however, late weed removal will be even more costly to your yield and your pocket book
 - If as pictured, expect to have your field walked <u>twice</u>
 - Weeds begin to blend in with the beans and are hard to completely remove



MyFarm Knowledge Center

Managing Walkers

Hiring Process

- Review expectations prior to starting
- Make sure to be ready to Negotiate!
- Agree to a fee per acre or fee per hour
- Prior to starting, review daily start and end times and break schedule (paid or unpaid)
- Ask for references of prior customers

Management

- Be present during the process
- Inspect fields to ensure satisfactory results
- Break up large groups of walkers into smaller sets of 7-10 to help ensure better progress
- Flag field if special requirements are needed
- Cultivate aggressively post walking

The Earlier the Better

- Small sized weeds are Easiest to remove
 - Can be eliminated with hoeing
 - Cheapest removal time period
- Medium sized weeds must be pulled out
- Large weeds generally must be removed with machetes
 - If cut be sure to cut at ground level to prevent regrowth
 - Most expensive to remove

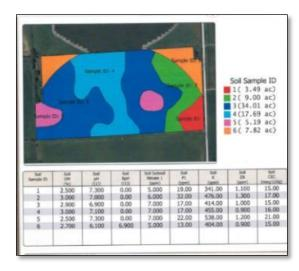



Walkers in a Bean Field

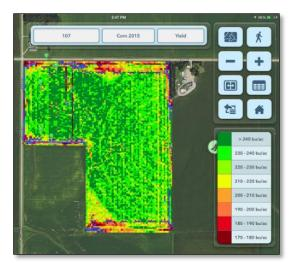
MyFarm Knowledge Center

In Season Crop Care – Things to Consider

- Tissue Samples Assess deficiencies and stresses prior to visually seeing in plant
- Understand Your Fields Interlay data to create next year's plan
 - Soil maps
 - Arial imagery (30,000' view) good for scouting post storms
 - Yield maps









Cover Crops

- Develop a cover crop plan
- Some cover crops can be seeded into the canopy

Cover crops can help

- Increase soil bacteria
- Maintain a controlled species growing on ground
- Hold nutrients in place
- Reduce weed germination
- Assist with compaction control

MyFarm AgriSecure Soil Guide





References – Organic Inputs

AgriSecure Organic Input Guide

- Highlights inputs by category
- An introduction to crop inputs that have been successful

Certification Watch-outs

- Check all documentation prior to use and save all documentation
- Review OMRI and WSDA certificates
- Seek approval from certifier via the OSP, approved input list prior to use
 - Products need to be used as registered and restrictions must be followed
 - Just because it is OMRI or WSDA approved <u>does not</u> mean it can be used without limitation
 - Advance approval can be sought out and granted on products that do not have an OMRI or WSDA certificate, <u>but get certifier approval first</u>



MyFarm

Input Guide

Fransforming Organic Agriculture

Questions?

Reach out to your Account Executive today!



AgriSecure CONFIDENTIAL